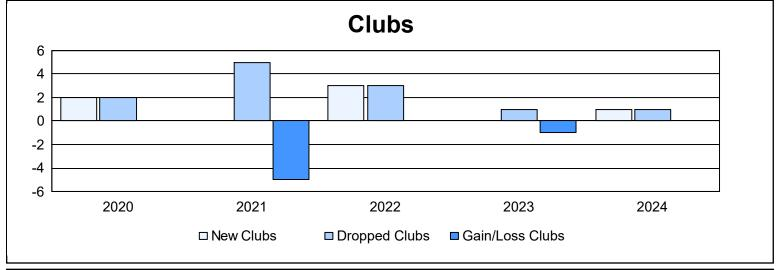
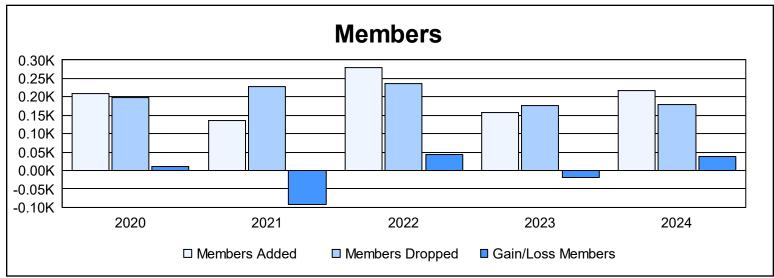
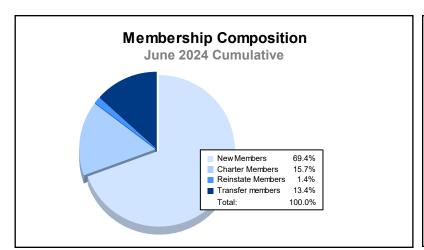
District 118 Y

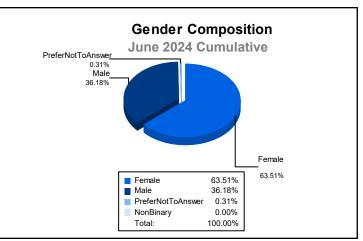
As of June 2024 Cumulative

Year	New Clubs	Dropped Clubs	Gain/ Loss Clubs	New Members	Charter Members	Reinstate Members	Transfer Members	Total Member Added	Total Members Dropped	Gain/ Loss Members
2019-2020	2	2	0	123	71	6	8	208	198	10
2020-2021	0	5	-5	94	14	4	23	135	228	-93
2021-2022	3	3	0	146	114	2	17	279	236	43
2022-2023	0	1	-1	118	21	5	13	157	176	-19
2023-2024	1	1	0	150	34	3	29	216	178	38
Average	1	2	-1	126	51	4	18	199	203	-4









MBR0065 Page 2 of 2 8/14/2024 5:23:25PM